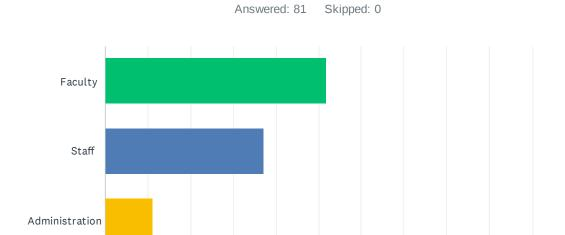
Q1 Which of the following best describes your current position at MDCC?



40%

50%

60%

70%

80%

10%

0%

20%

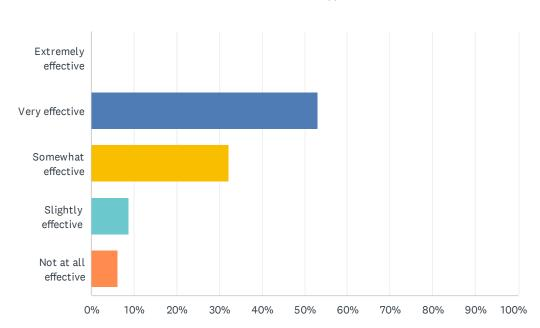
30%

ANSWER CHOICES	RESPONSES	
Faculty	51.85%	42
Staff	37.04%	30
Administration	11.11%	9
TOTAL		81

90% 100%

Q2 How effective was the format of the event?

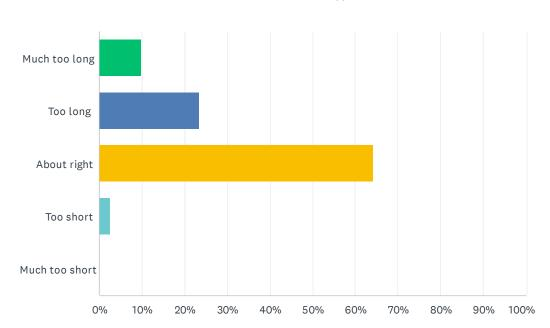




ANSWER CHOICES	RESPONSES	
Extremely effective	0.00%	0
Very effective	53.09%	43
Somewhat effective	32.10%	26
Slightly effective	8.64%	7
Not at all effective	6.17%	5
TOTAL		81

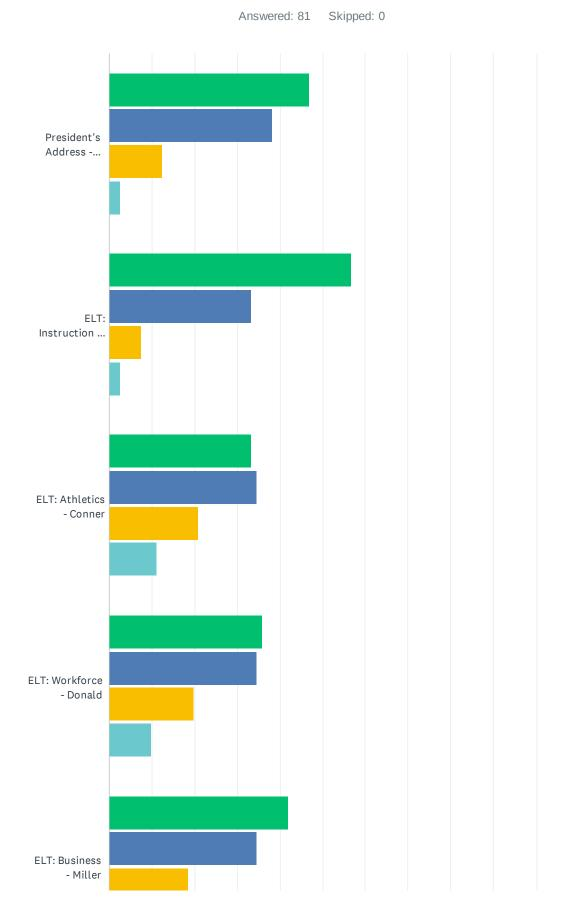
Q3 Was the event length too long, too short or about right?

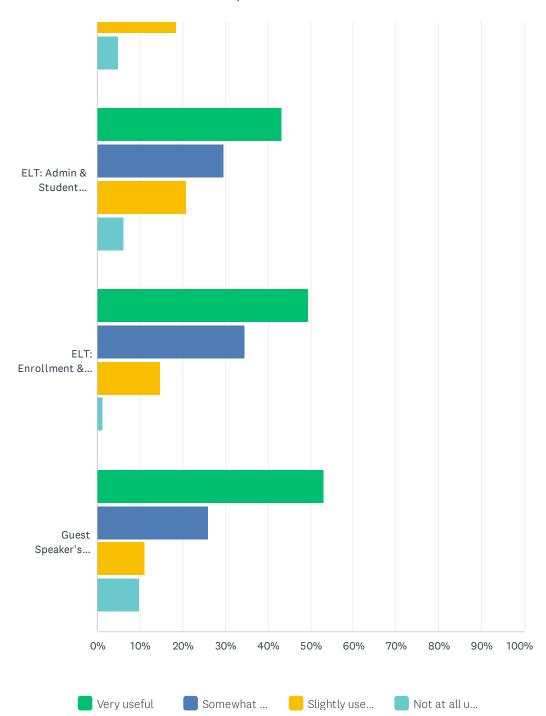




ANSWER CHOICES	RESPONSES	
Much too long	9.88%	8
Too long	23.46%	19
About right	64.20%	52
Too short	2.47%	2
Much too short	0.00%	0
TOTAL		81

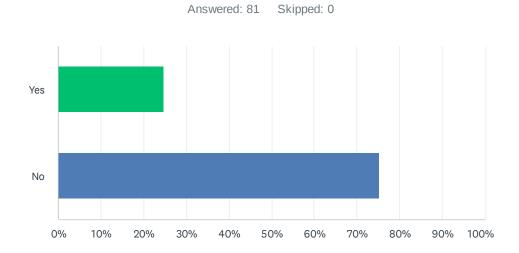
Q4 Please rate the usefulness of information in these sessions:





	VERY USEFUL	SOMEWHAT USEFUL	SLIGHTLY USEFUL	NOT AT ALL USEFUL	TOTAL
President's Address - Jackson	46.91% 38	38.27% 31	12.35% 10	2.47% 2	81
ELT: Instruction - Webster	56.79% 46	33.33% 27	7.41% 6	2.47%	81
ELT: Athletics - Conner	33.33% 27	34.57% 28	20.99% 17	11.11% 9	81
ELT: Workforce - Donald	35.80% 29	34.57% 28	19.75% 16	9.88%	81
ELT: Business - Miller	41.98% 34	34.57% 28	18.52% 15	4.94% 4	81
ELT: Admin & Student Services - Jones	43.21% 35	29.63% 24	20.99% 17	6.17% 5	81
ELT: Enrollment & Effectiveness - Cloyd	49.38% 40	34.57% 28	14.81% 12	1.23%	81
Guest Speaker's Address - Walters	53.09% 43	25.93% 21	11.11%	9.88%	81

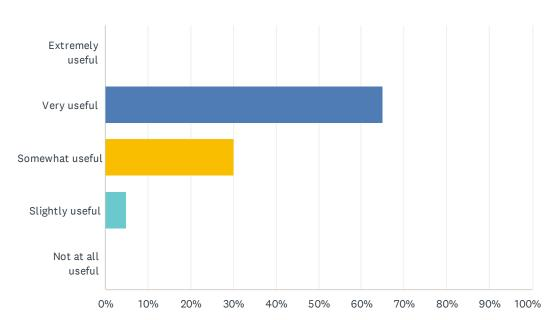
Q5 After the general session, did you attend the supervisors' training?



ANSWER CHOICES	RESPONSES	
Yes	24.69%	20
No	75.31%	61
TOTAL		81

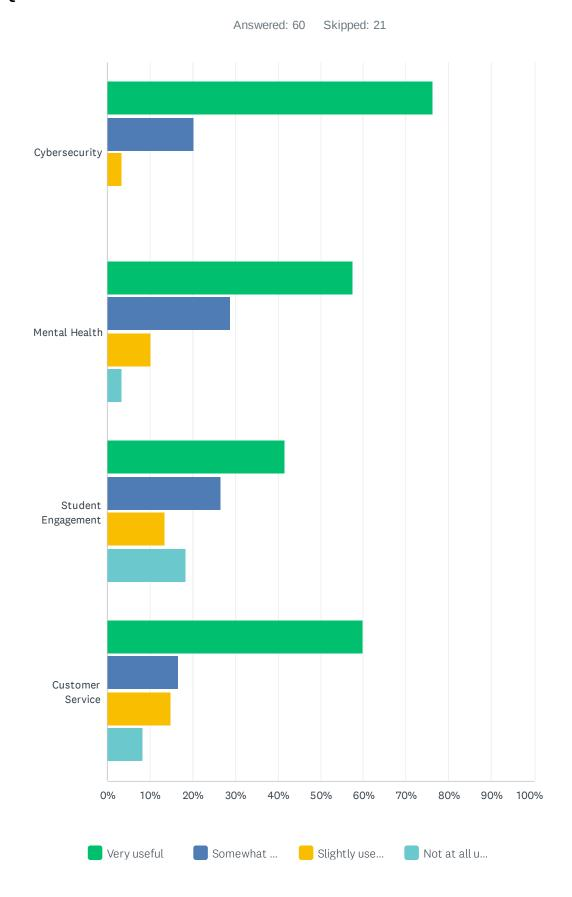
Q6 How useful was the information in the supervisors' sessions?





ANSWER CHOICES	RESPONSES	
Extremely useful	0.00%	0
Very useful	65.00%	13
Somewhat useful	30.00%	6
Slightly useful	5.00%	1
Not at all useful	0.00%	0
TOTAL		20

Q7 Please rate the usefulness of information in these sessions:



	VERY USEFUL	SOMEWHAT USEFUL	SLIGHTLY USEFUL	NOT AT ALL USEFUL	TOTAL
Cybersecurity	76.27% 45	20.34% 12	3.39% 2	0.00%	59
Mental Health	57.63% 34	28.81% 17	10.17% 6	3.39%	59
Student Engagement	41.67% 25	26.67% 16	13.33% 8	18.33% 11	60
Customer Service	60.00% 36	16.67% 10	15.00% 9	8.33% 5	60

Q8 What did you like about the event?

Answered: 64 Skipped: 17

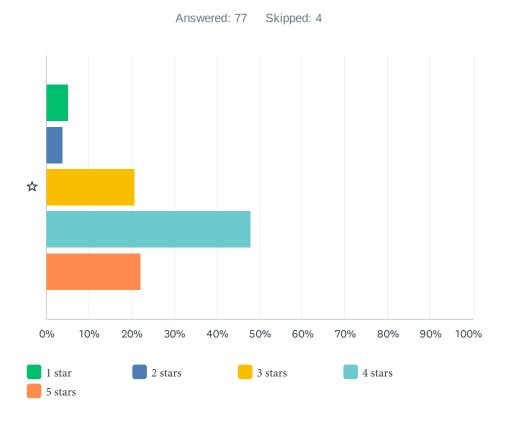
Individual answers are on file in the Office of Institutional Effectiveness

Q9 How can we improve the event?

Answered: 60 Skipped: 21

Individual answers are on file in the Office of Institutional Effectiveness

Q10 Overall, how would you rate the event?



	1 star	2 stars	3 stars	4 stars	5 stars	TOTAL	WEIGHTED AVERAGE
☆	5.19% 4	3.90% 3	20.78% 16	48.05% 37	22.08% 17	77	3.78

Q11 Is there anything else you would like us to know?

Answered: 37 Skipped: 44

Individual answers are on file in the Office of Institutional Effectiveness